



# Fire resistant solid/frameless internal partitions

**Technical Manual** 

Hong Kong version

www.promat.com





# Introduction

Partitions are used to separate buildings, enclose compartments and contain fire by providing a barrier to the passage of fire from one side or the other, or both. In doing so, they are able to satisfy each of the relevant fire resistant criteria (integrity, insulation and load bearing capacity) from either side for the prescribed period.

The application of partition and external wall systems using Promat boards covers both non loadbearing and loadbearing in commercial, industrial, institutional, residential and high rise constructions, or in the restoration of existing buildings. Promat's internal partition systems require less material to achieve similar fire resistant level when compared to industry average wallboard partition systems. The single layer board application leads to simplified construction methods over other equivalents and in turn to increased productivity and reduced overall installation cost.

These partition and external wall systems have been developed by Promat to satisfy standard requirements for intended applications. Such considerations include:

#### $\rightarrow$ Time and cost effectiveness

Single layer application reduces installation cost and time compared to traditional wallboard constructions.

#### $\rightarrow$ Slim walls

Partitions can be as thin as 35mm.

#### → Lightweight

Lighter loads on structures compared to industry average wallboard partition systems for equivalent fire resistance.

#### Thermal resistance

Excellent thermal resistance performance. Impact resistant PROMATECT®-H partition systems have been tested for resistance to impact, stiffness and robustness in accordance with the criteria of BS 5234: Part 2.

#### Acoustic performance

Tested and assessed to a range of standards, including ISO 140-3: 1995, ISO 717-1: 1996, BS 5821: 1984 and BS 2750: Part 3: 1980, to meet the needs of industry. Please refer to <?> for more information.

#### Fire resistance performance

Promat partitions and external wall systems have been extensively tested and assessed in accordance with BS 476: Parts 21 and 22 to satisfy the integrity, insulation and where applicable loadbearing capacity (structural adequacy) criteria.



# Fire rated solid/frameless internal partition

Partition type	Model number	Fire resistance performance	Test standard	Test assessment report no.	Page no.
PROMINA® 60 1-hour fire rated (kitchen barrier)	PMF.23.60	-/60/30	BS 476: Part 22: 1987	WF 402977 Issue 2	6
PROMINA® 60 1-hour fire rated (kitchen barrier)	PMF.23.60	-/60/30	BS 476: Part 22: 1987	WF 402977 Issue 2	8
PROMATECT®-H 1-hour fire rated	PH.23.60	-/60/60	BS 476: Part 20: 1987 BS 476: Part 22: 1987	BRE cc 86480A Review 6 Issue 1	10
PROMATECT®-H 1-hour fire rated Type 1	PH.23.60	-/60/60	BS 476: Part 20: 1987 BS 476: Part 22: 1987	BRE cc 86480A Review 6 Issue 1	10
PROMATECT®-H 1-hour fire rated Type 2	PH.23.60	-/60/60	BS 476: Part 20: 1987 BS 476: Part 22: 1987	BRE cc 86480A Review 6 Issue 1	12



# Fire rated solid/frameless internal partition

Partition type	Model number	Fire resistance performance	Test standard	Test assessment report no.	Page no.
PROMATECT®-H 1-hour fire rated Type 3	PH.23.60	-/60/60	BS 476: Part 20: 1987 BS 476: Part 22: 1987	BRE cc 86480A Review 6 Issue 1	14
PROMATECT®-H 2-hour fire rated	PH.23.12	-/120/120	BS 476: Part 22: 1987	FSRG 2022/002/001	16
PROMATECT®-H 4-hour fire rated	PH.23.24	-/240/240	BS 476: Part 22: 1987	RED R23M14-1A	19

### **PROMINA® 60 – 1-hour fire rated solid/framed internal partition (kitchen barrier)**



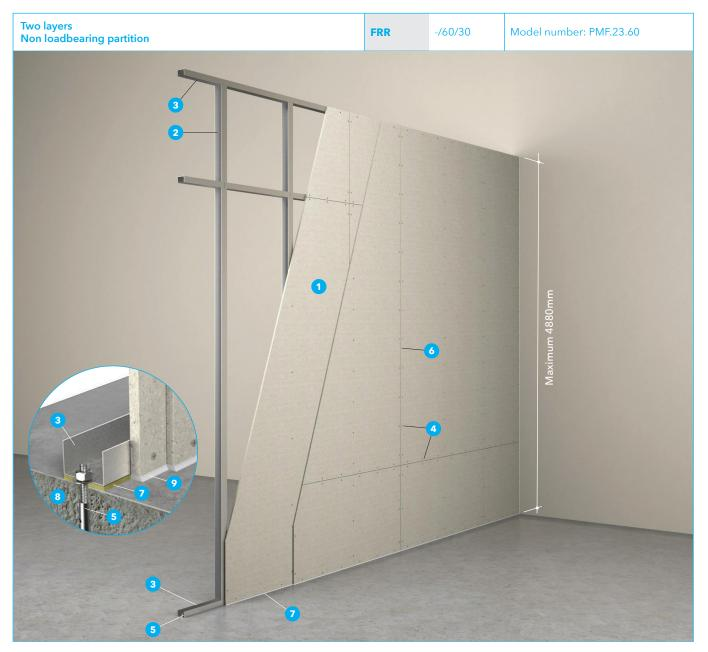
- 1. PROMINA<sup>®</sup> 60 board 12mm thick + 9mm thick installed in staggered joints between boards.
- 2. Steel studs min. 50 x 50 x 1.0mm thick at nominal 610mm centres.
- 3. Top and bottom track min.  $50 \times 50 \times 1.0$ mm thick.
- 4. M4 self-tapping screws at nominal 200mm centres.
- 5. M6 all steel anchors bolts at nominal 500mm centres.
- 6. Line indicate board joints.
- 7. Mineral wool seal (optional).
- 8. Concrete floor slab.
- 9. PROMASEAL<sup>®</sup> Intumescent Acrylic Sealant to seal gaps on irregularities surface.

Table 1: Proposed s	teel channels dimension &	& expansion clearances
---------------------	---------------------------	------------------------

Height up to (m)	Minimum depth of top/ bottom track (mm)	Minimum expansion allowance (mm)
3.0	52 x 35 x 1.0	15.0
3.5	52 x 35 x 1.0	17.5
4.0	52 x 35 x 1.0	20.0
4.88	52 x 45 x 1.0	25.0



### **PROMINA® 60 – 1-hour fire rated solid/framed internal partition (kitchen barrier)**



- 1. PROMINA<sup>®</sup> 60 board 12mm thick + 9mm thick installed in staggered joints between boards.
- 2. Steel studs min. 50 x 50 x 1.0mm thick at nominal 610mm centres.
- 3. Top and bottom track min.  $50 \times 50 \times 1.0$ mm thick.
- 4. M4 self-tapping screws at nominal 200mm centres.
- 5. M6 all steel anchors bolts at nominal 500mm centres.
- 6. Line indicate board joints.
- 7. Mineral wool seal (optional).
- 8. Concrete wall/floor slab.
- 9. PROMASEAL® Intumescent Acrylic Sealant to seal gaps on irregularities surface.

#### Table 1: Proposed steel channels dimension & expansion clearances

Height up to (m)	Minimum depth of top/ bottom track (mm)	Minimum expansion allowance (mm)
3.0	52 x 35 x 1.0	15.0
3.5	52 x 35 x 1.0	17.5
4.0	52 x 35 x 1.0	20.0
4.88	52 x 45 x 1.0	25.0

### **PROMINA® 60 – 1-hour fire rated solid/frameless internal partition (kitchen barrier)**



- 1. PROMINA® 60 board 12mm thick + 9mm thick installed in staggered joints between boards.
- 2. Steel L-angle min.  $50 \times 50 \times 1.0$ mm thick.
- 3. M4 self-tapping screws at nominal 200mm centres.
- 4. M6 all steel anchors bolts at nominal 500mm centres.
- 5. Line indicate board joints.

- 6. Mineral wool seal (optional).
- 7. Concrete floor slab.



## **PROMINA® 60 – 1-hour fire rated solid/frameless internal partition (kitchen barrier)**



- 1. PROMINA® 60 board 12mm thick + 9mm thick installed in staggered joints between boards.
- 2. Steel L-angle min.  $50 \times 50 \times 1.0$ mm thick.
- 3. M4 self-tapping screws at nominal 200mm centres.
- 4. M6 all steel anchors bolts at nominal 500mm centres.
- 5. Line indicate board joints.
- 6. Mineral wool seal (optional).
- 7. Concrete floor slab.

## **PROMATECT®-H – 1-hour fire rated solid/frameless internal partition (Type 1)**




- 1. PROMATECT®-H board 20mm thick.
- 2. PROMATECT®-H board 15mm thick.
- 3. Steel L-angle  $50 \times 50 \times 0.75$ mm BMT.
- 4. No. 6 x 32mm drywall screw.
- 5. No. 6 x 50mm drywall screw.

- 6. 5.5 x 40mm stitching screw.
- 7. M8 all steel expanding anchors.
- 8. Caulk all perimeter gaps with PROMASEAL® Intumescent Acrylic Sealant to achieve the required fire resistance and/or acoustic performance.
- 9. Concrete floor slab.



## **PROMATECT®-H – 1-hour fire rated solid/frameless internal partition (Type 1)**



- 1. PROMATECT®-H board 20mm thick.
- 2. PROMATECT<sup>®</sup>-H board 15mm thick.
- 3. Steel L-angle 50 x 50 x 0.75mm BMT.
- 4. No. 6 x 32mm drywall screw.
- 5. No. 6 x 50mm drywall screw.

- 6. 5.5 x 40mm stitching screw.
- 7. M8 all steel expanding anchors.
- 8. Caulk all perimeter gaps with PROMASEAL® Intumescent Acrylic Sealant to achieve the required fire resistance and/or acoustic performance.

## **PROMATECT®-H – 1-hour fire rated solid/frameless internal partition (Type 2)**




- 1. PROMATECT®-H board 12mm thick.
- 2. Steel L-angle 50 x 50 x 0.75mm BMT.
- 3. M4 self-tapping screws at nominal 300mm.
- 4. M4 self-tapping screws at nominal 200mm.
- 5. M8 all steel expanding anchors.

- 6. Caulk all perimeter gaps with PROMASEAL® Intumescent Acrylic Sealant to achieve the required fire resistance and/or acoustic performance.
- 7. Concrete floor slab.



## **PROMATECT®-H – 1-hour fire rated solid/frameless internal partition (Type 2)**



- 1. PROMATECT®-H board 12mm thick.
- 2. Steel L-angle 50 x 50 x 0.75mm BMT.
- 3. M4 self-tapping screws at nominal 300mm.
- 4. M4 self-tapping screws at nominal 200mm.
- 5. M8 all steel expanding anchors.

6. Caulk all perimeter gaps with PROMASEAL® Intumescent Acrylic Sealant to achieve the required fire resistance and/or acoustic performance.

## **PROMATECT®-H – 1-hour fire rated solid/frameless internal partition (Type 3)**

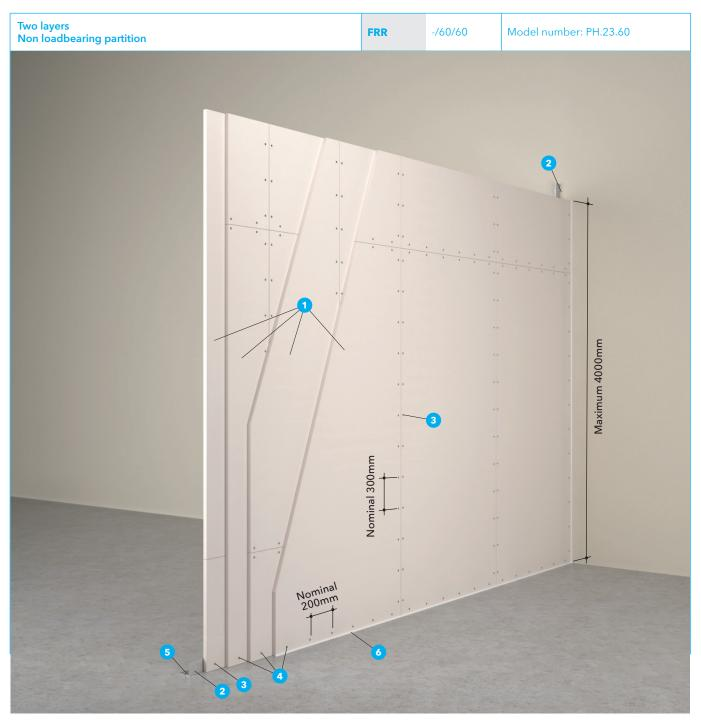


- 1. PROMATECT<sup>®</sup>-H board 9mm thick.
- 2. Steel L-angle 50 x 50 x 0.75mm BMT.
- 3. M4 self-tapping screws at nominal 300mm.
- 4. M4 self-tapping screws at nominal 200mm.
- 5. M8 all steel expanding anchors.

- 6. Caulk all perimeter gaps with PROMASEAL® Intumescent Acrylic Sealant to achieve the required fire resistance and/or acoustic performance.
- 7. Concrete floor slab.



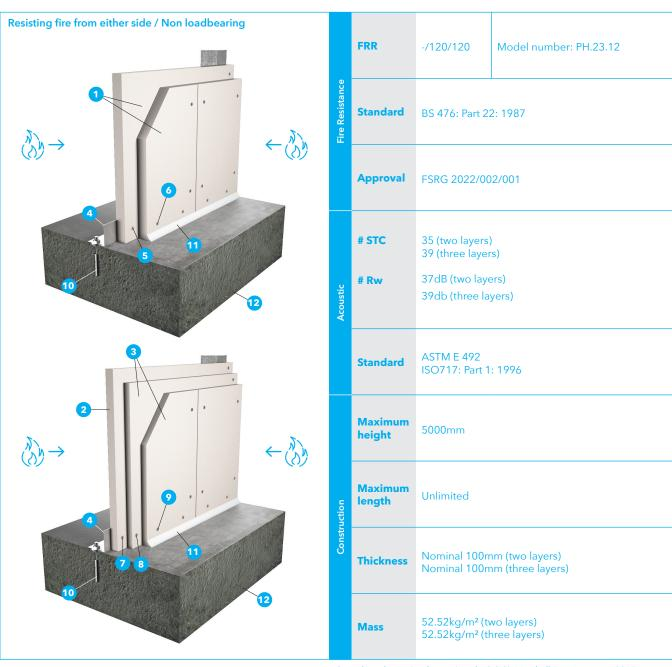
## **PROMATECT®-H – 1-hour fire rated solid/frameless internal partition (Type 3)**



- 1. PROMATECT®-H board 9mm thick.
- 2. Steel L-angle 50 x 50 x 0.75mm BMT.
- 3. M4 self-tapping screws at nominal 300mm.
- 4. M4 self-tapping screws at nominal 200mm.
- 5. M8 all steel expanding anchors.

6. Caulk all perimeter gaps with PROMASEAL® Intumescent Acrylic Sealant to achieve the required fire resistance and/or acoustic performance.

## **PROMATECT®-H – 2-hour fire rated solid/frameless internal partition**




- 1. PROMATECT®-H board 25mm thick.
- 2. PROMATECT®-H board 20mm thick.
- 3. PROMATECT®-H board 15mm thick.
- 4. Steel perimeter angle framing 50 x 50 x 1mm thick.
- 5. No. 8 x 38mm long self-tapping screws at nominal 200mm centres.
- 6. No. 8 x 45mm long self-tapping screws at nominal 200mm centres.
- 7. No. 8 x 30mm long self-tapping screws at nominal 200mm centres.

- 8. No. 8 x 35mm long self-tapping screws at nominal 200mm centres.
- 9. No. 8 x 45mm long self-tapping screws at nominal 200mm centres.
- 10. M6 anchor bolts at nominal 600mm centres.
- 11. Caulk all perimeter gaps with PROMASEAL® Intumescent Acrylic Sealant to achieve the required fire resistance and/or acoustic performance.
- 12. Concrete floor slab.




## **PROMATECT®-H – 2-hour fire rated solid/frameless internal partition**



- 1. PROMATECT®-H board 25mm thick.
- 2. Steel perimeter angle framing  $50 \times 50 \times 1$ mm thick.
- 3. No. 8 x 38mm long self-tapping screws at nominal 200mm centres.
- 4. No. 8 x 45mm long self-tapping screws at nominal 200mm centres.
- 5. M6 anchor bolts at nominal 600mm centres.
- 6. Caulk all perimeter gaps with PROMASEAL® Intumescent Acrylic Sealant to achieve the required fire resistance and/or acoustic performance.



## **PROMATECT®-H – 2-hour fire rated solid/frameless internal partition**



- 1. PROMATECT®-H board 20mm thick.
- 2. PROMATECT®-H board 15mm thick.
- 3. Steel perimeter angle framing  $50 \times 50 \times 1$  mm thick.
- 4. No. 8 x 30mm long self-tapping screws at nominal 200mm centres.
- 5. No. 8 x 35mm long self-tapping screws at nominal 200mm centres.
- 6. No. 8 x 45mm long self-tapping screws at nominal 200mm centres.
- 7. M6 anchor bolts at nominal 600mm centres.
- 8. Caulk all perimeter gaps with PROMASEAL® Intumescent Acrylic Sealant to achieve the required fire resistance and/or acoustic performance.

## **PROMATECT®-H – 4-hour fire rated solid/frameless internal partition**

[				ı
Resisting fire from either side / Non loadbearing		FRR	-/240/240	Model number: PH.23.24
$(3) \rightarrow (4) $	Fire Ro	Standard	BS 476: Part 22	2: 1987
		Approval	RED R23M14-	1A
6		# STC	39	
5		# Rw	41dB	
7	Acoustic			
Option 1		Standard	ASTM E492, E4 ISO 717: Part 1	413 I: 1996
	Construction	Maximum height	4880mm	
		Maximum length	Unlimited	
		Thickness	Nominal 100m Nominal 175m	nm (option 1) nm (option 2)
Option 2		Mass	91kg/m² (optio 91kg/m² (optio	on 1) on 2)

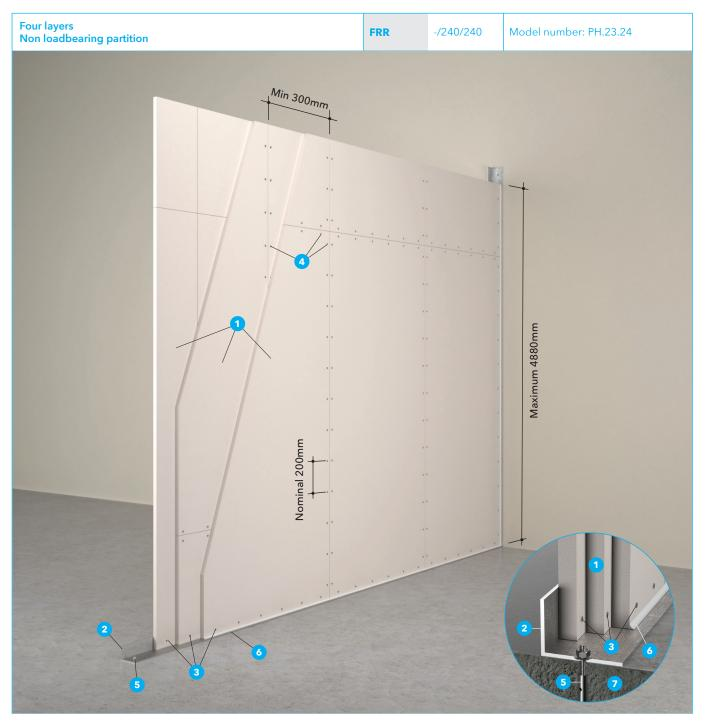
# Sound Insulation Prediction (Insul v.8.0.9), Marshall Day Acoustics 2015. Margin of error is generally within ±3dB, depending on cavity depth.

- 1. PROMATECT®-H board 25mm thick.
- 2. Galvanised steel perimeter angle 75 x 100 x 5mm thick.
- 3. No. 8 x 32mm long self-tapping screws at nominal 200mm centres.
- 4. Stitching screws at nominal 200mm centres.
- 5. M8 anchor bolts at nominal 500mm centres.
- 6. Caulk all perimeter gaps with PROMASEAL® Intumescent Acrylic Sealant to achieve the required fire resistance and/or acoustic performance.

7. Concrete floor slab.



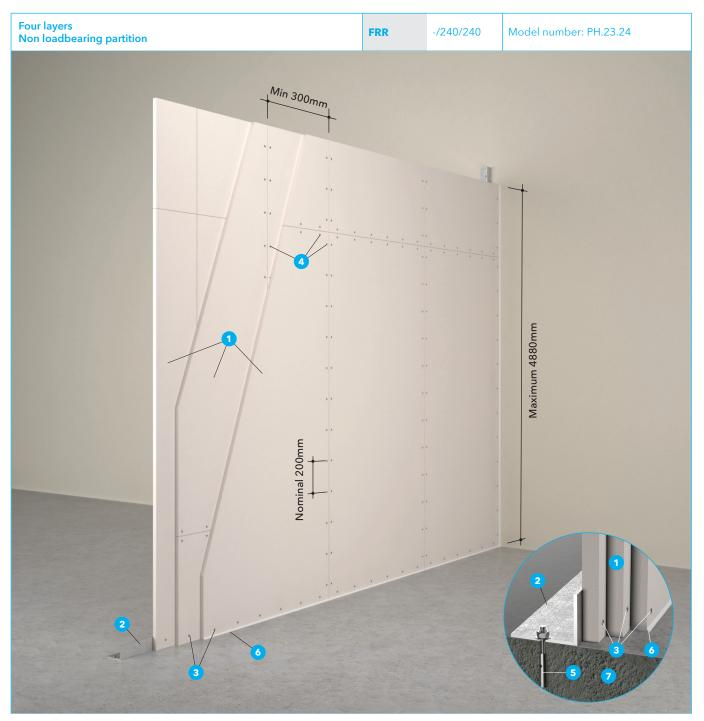
## **PROMATECT®-H – 4-hour fire rated solid/frameless internal partition (Option 1)**



- 1. PROMATECT<sup>®</sup>-H board 25mm thick.
- 2. Galvanised steel perimeter angle 75 x 100 x 5mm thick.
- 3. No. 8 x 32mm long self-tapping screws at nominal 200mm centres.
- 4. Stitching screws at nominal 200mm centres.
- 5. M8 anchor bolts at nominal 500mm centres.
- 6. Caulk all perimeter gaps with PROMASEAL® Intumescent Acrylic Sealant to achieve the required fire resistance and/or acoustic performance.
- 7. Concrete floor slab.



## **PROMATECT®-H – 4-hour fire rated solid/frameless internal partition (Option 2)**



- 1. PROMATECT<sup>®</sup>-H board 25mm thick.
- 2. Galvanised steel perimeter angle 75 x 100 x 5mm thick.
- 3. No. 8 x 32mm long self-tapping screws at nominal 200mm centres.
- 4. Stitching screws at nominal 200mm centres.
- 5. M8 anchor bolts at nominal 500mm centres.
- 6. Caulk all perimeter gaps with PROMASEAL® Intumescent Acrylic Sealant to achieve the required fire resistance and/or acoustic performance.
- 7. Concrete floor slab.








Conducting over 200 fire tests annually, we

ensure our products and systems meet the

All our systems have been tested and have

highest international standards and regulations.

obtained certificates from the local authorities.

# THE EXPERTS IN PASSIVE FIRE PROTECTION

Promat is the expert and worldwide reference in passive fire protection and high-performance insulation for the construction sector and a large number of industrial markets. We offer sustainable solutions that protect lives and assets, enhance comfort, optimise process efficiency, minimise the loss of space and energy and help reduce CO<sub>2</sub> emissions.



For over 60 years, Promat has been dedicated to designing, testing, and manufacturing comprehensive passive fire protection products and systems.



We understand your local fire safety regulations, offering the most efficient passive fire protection tailored to your unique building project.

#### Australia Promat Australia Pty Ltd South Australia office

 South Australia office

 1 Scotland Road
 SA 5031 Mile End South

 1 800 Promat (776 628)
 SA 5031 Mile South

- ➡ +61 8 8352 1014
   ☑ PAPL.mail@etexgroup.com
- China Promat Shanghai Ltd

#### No.2, Tai Hua Street Yonghe Economic District Guangzhou City Guangdong Province 511356 3 +86 20 8136 1167

🖂 promat.cn@etexgroup.com

# New South Wales office Unit 1, 175 Briens Road Northmead, NSW 2152 1800 Promat (776 628) ➡ +61 2 9630 0258 ☑ PAPL.mail@etexgroup.com

Hong Kong

 Promat International (Asia Pacific) Ltd

 Room 1010, C.C. Wu Building

 302-308 Hennessy Road

 Wanchai

 1
 +852 2836 3692

 ⊠
 promat.hk@etexgroup.com

Victoria office Unit 1, 355 Grieve Parade Altona North, VIC 3025 3 1800 Promat (776 628)

■ 1800 334 598☑ PAPL.mail@etexgroup.com

#### Malaysia Etex Malaysia Sdn Bhd

Unit 19-02-01, Level 2, Wisma Tune 19 Lorong Dungun, Damansara Heights 50490 Kuala Lumpur

▶ +60 3 2095 8555
 ➢ promat.my@etexgroup.com

#### Queensland office

80 Stradbroke St Heathwood QLD 4110 ) 1800 011 376 1800 334 598

⊠ PAPL.mail@etexgroup.com

#### Singapore

#### Promat Building System Pte Ltd

10 Science Park Road, #03-02 The Alpha Singapore Science Park II 117684 Singapore

- **)** +65 6776 7635
- ⊠ promat.sg@etexgroup.com
- The technical data provided in this publication is based on mean values prevalent at time of publication and is thus subject to fluctuation. It should not be regarded as a guarantee to system performance.
- All data contained herein conforms to and frequently surpasses generally accepted fire protection standards recognised by most professional fire science practitioners and regulatory authorities worldwide. The same general principle is equally applicable to all Promat products and systems. Promat has access to a considerable body of test authentication data and this can be provided on a complimentary basis upon request. It should be noted however that this publication replaces all previous editions in its entirety.
- This document is protected by International copyright laws. Reproduction and distribution in whole or in part without prior written permission is strictly prohibited. PROMAT, PROMATECT and logos are registered trademarks of Etex NV or an affiliate thereof in Asia Pacific. Any use without authorisation is prohibited and may violate trademark laws.

#### About Etex

Etex is a global building material manufacturer and pioneer in lightweight construction. Etex wants to inspire people around the world to build living spaces that are ever more safe, sustainable, smart and beautiful.

Founded in 1905, headquartered in Zaventem, Belgium, Etex is a familyowned company with more than 13,500 employees globally. It operates more than 160 sites in 45 countries and recorded a revenue of EUR 3.7 billion in 2022. Etex fosters a collaborative and caring culture, a pioneering spirit and a passion to always do better for its customers.

Etex has five R&D centres supporting five global divisions:

- Building Performance: dry construction solutions including plasterboards and fibre cement boards, plasters and formulated products, passive fire protection and associated products.
- Exteriors: a range of aesthetic fibre cement materials for use in agriculture, architectural and residential exteriors.
- Industry: fire protection and high-performance insulation products for the construction and OEM (Original Equipment Manufacturer) industries.
- Insulation: glass mineral wool and extruded polystyrene (XPS) for thermal and acoustic insulation.
- New Ways: high-tech offsite modular solutions based on wood and steel framing.

Etex's global portfolio includes leading commercial brands such as Promat, Kalsi, Siniat, Equitone, Eternit, Cedral, Durlock, Gyplac, Pladur, Superboard and URSA.

Etex is Inspiring Ways of Living, for more information, please visit our website: www.etexgroup.com

